



ASSESSMENT REPORT 2020

ASN Beleggingsinstellingen



INTRODUCTION

The Assessment report is designed to provide feedback to signatories to support ongoing learning and development.

A brief description of the each section of this report and how it should be interpreted is provided below. The high-level assessment methodology can be found here and a companion document explaining the assessment of each indicator can be found here

ORGANISATIONAL OVERVIEW

This section provides an overview of the main characteristics of your organisation. This determined which modules and indicators you reported on and determines your peer groups.

SUMMARY SCORECARD

This section provides an overview of your aggregate score for each module and the median score. These bands range from 'A+' (top band) to 'E' (lowest band).

ASSESSMENT BY MODULE

For each module you reported on, you will see a section that shows your:

- Year-on-year performance
- Indicator scorecard
- Section scores
- Comparison to peer groups

PUBLISHING IN THE DATA PORTAL

YEAR ON YEAR PERFORMANCE

These charts show the trend in your module band over the last three years, and also shows the trend across the average of all reporting signatories.

INDICATOR SCORECARD

Your indicator scorecard summarises the scores you achieved for each assessed indicator within each module.

These will range from zero stars to three stars. It also provides basic information about the performance of your organisation compared with other signatories that responded to that indicator. The number of stars determines your overall module score. Please refer to the assessment methodology summary for additional information about how these scores are calculated.

PEER COMPARISON

Your total aggregated performance band for each module will be compared against your peer groups in a series of distribution charts.

Assessment Reports and private Transparency Reports are confidential and only accessible to the reporting signatory on the Data Portal.

However, the Data Portal does facilitate signatories to share these reports bilaterally with other signatories.

To request access, use the "Find A Report" tab to search, and click "Request access". To check pending requests on your own reports, go to "Settings and Requests" tab. Your nominated Data Portal Contact can approve or decline requests.

PUBLICATION GUIDELINES

It is permitted to publish your Assessment Report outside of the Data Portal, however you must take every care not to represent scores out of context, and include access to or references to: the PRI assessment methodology; your full Assessment Report (if only a section is published); and your Transparency Report.

Assessment Reports are the intellectual property of PRI. Under no circumstances, can this report or any of its contents be sold to third parties. In addition, you are not allowed to share this report with third parties unless you have been given consent by the signatory in question.

PRI DISCLAIMER

This document is based on information reported directly by signatories. Moreover, the underlying information has not been audited by the PRI or any other party acting on its behalf. While every effort has been made to produce a fair representation of performance, no representations or warranties are made as to the accuracy of the information presented, and no responsibility or liability can be accepted for damage caused by use of or reliance on the information contained within this report.

Organisational Overview

This section provides an overview of your organisation. These characteristics are used to define your peer groups.

MAIN CHARACTERISTICS				
Name	ASN Beleggingsinstellingen			
Signatory Category	Investment Manager			
Signatory Type	Fund management; Fund of funds, manager of managers, sub-advised products			
Size	US\$ 1 - 4.99 billion AUM			
Signed PRI Initiative	2010			
Region	Europe			
Country	Netherlands			
Disclosure of Voluntary Indicators	100% from 27 Voluntary indicators			

YOUR ORGANISATION'S ASSETS UNDER MANAGEMENT (AUM)†							
Asset Class	Asset Class Internally Managed						
Listed equity	0	>50%					
Fixed income	0	10-50%					
Private equity	0	0					
Property	0	0					
Infrastructure	0	0					
Commodities	0	0					
Hedge funds	0	0					
Fund of hedge funds	0	0					
Forestry	0	0					
Farmland	0						
Inclusive finance	0	10-50%					
Cash	0	0					
Money market instruments	0	0					
Other 1	0	10-50%					
Other 2	0	0					

 \dagger Asset classes were aggregated to four ranges: 0%; <10%; 10-50% and >50%

Summary Scorecard

AUM	Module Name	Your Score	Your Median Score Score		
	01.Strategy & Governance	A+			
Indirect - Mana	ager Sel., App. & Mon				
>50%	02. Listed Equity	A+			
<10%	03. Fixed Income - SSA	A+	B		
<10%	06. Fixed Income - Securitised	Not reported			
Direct & Active	e Ownership Modules				
0	11. Listed Equity - Active Ownership	А	B		

Strategy And Governance

Indicator Scorecard

Module	Strategy and Governance
Total Score	30 ★ (out of a maximum 30 ★ from 10 indicators). Your score includes 3 additionally assessed indicators and the additional part of your score was calculated from SG 08.a, SG 08.b, SG 11.
Band	A+

SECTION			INDICATOR	MEDIAN	YOUR	CHANGE AGAINST
SECTION	NUMBER	TYPE	ТОРІС	PEER SCORE (# PEERS)	SCORE	LAST YEAR
	SG 01	CORE	RI Policy and coverage	★★★ (2127)	***	_
RI Policy	SG 02	CORE	Publicly available RI policy or guidance documents	★★☆ (2127)	***	_
	SG 03	CORE	Conflicts of interest	★★★ (2127)	***	_
Objective & Strategies	SG 05	CORE	RI goals and objectives	★★★ (2127)	***	—
	SG 07	CORE	RI roles and responsibilities	★★★ (2127)	***	_
Governance & Human Resources	SG 08a	ADDITIONAL	RI in performance management & rewards	★★★ (2127)	***	_
	SG 08b	ADDITIONAL	RI in personal development / training	★★★ (2127)	***	—
	SG 09	CORE	Collaborative organisations / initiatives	★★☆ (2127)	***	—
Promoting RI	SG 10	CORE	Promoting RI independently	★★★ (2127)	***	—
	SG 11	ADDITIONAL	Dialogue with public policy makers or standard setters	★★★ (2127)	***	—
ESG Issues In Asset Allocation	SG 14	ADDITIONAL	Investment risks and opportunity	★★★ (2127)	***	_
Assurance of Responses	CM 01	ADDITIONAL	Assurance, verification, or review	★★☆ (2127)	***	_

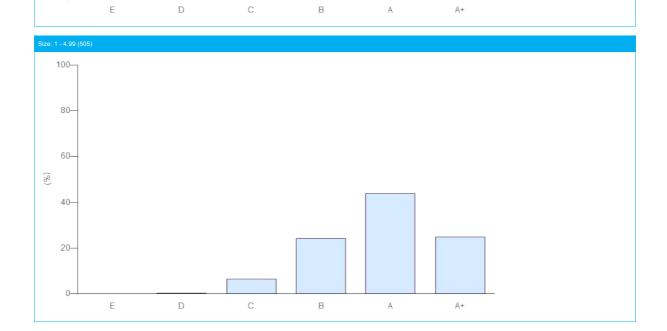
Your Strategy and Governance module score has been compared to relevant peer groups in a series of distribution charts below.



0-

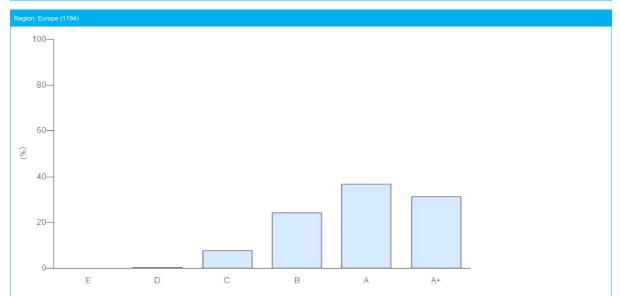
Your Strategy and Governance module score has been compared to relevant peer groups in a series of distribution charts below

Your Strategy and Governance module score has been compared to relevant peer groups in a series of distribution charts below.							
Module		STRATEGY AND GOVERNANCE					
Band		A+					
Category: Inv	vestment Manager (1677)						
100—]						
80—	-						
60- 8	-						
ے 40–							
.0							
20—	-						



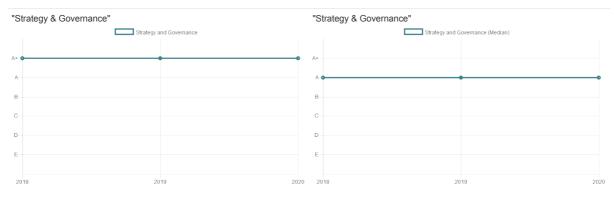
Your Strategy and Governance module score has been compared to relevant peer groups in a series of distribution charts below.





Your Company Year-On-Year Performance

Average Year-On-Year Trends



Indirect - Listed Equity

Indicator Scorecard

A+

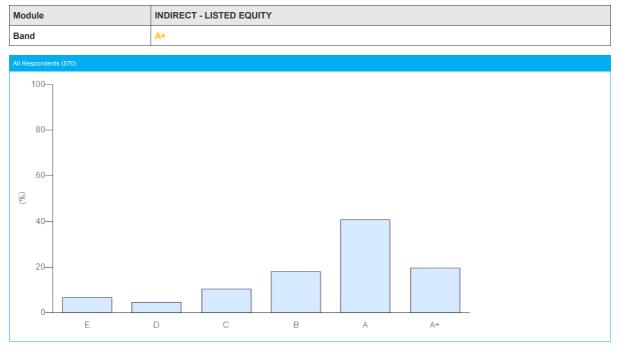
Band

Module Indirect - Listed Equity

Total36 ★ (out of a maximum 36 ★ from 12 indicators). Your score includes 4 additionally assessed indicators and the additional part of yourScorescore was calculated from SAM 02.2b, SAM 02.4, SAM 03.1a, SAM 04.3.

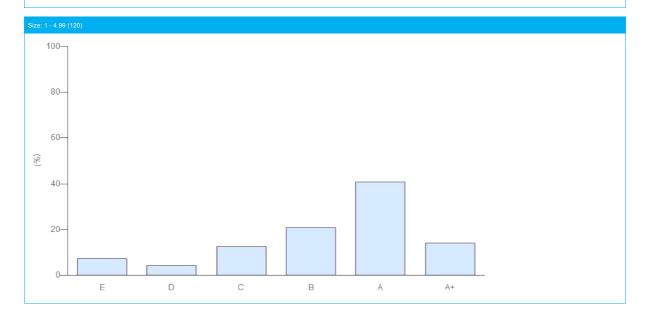
INDICATOR MEDIAN YOUR CHANGE AGAINST LAST SECTION SCORE YEAR NUMBER TYPE TOPIC Selection, appointment and review of *** SG 12.3 CORE N/A _ (187) investment consultants Overview $\star\star\star$ SG 12.5 CORE Monitoring fiduciary managers N/A _ (142)SAM *** CORE Selection - RI in documentation $\star\star\star$ _ 02.1 (572) SAM *** CORE Selection - Strategy $\star\star\star$ _ 02.2a (572)SAM *** ADDITIONAL Selection - ESG people/oversight $\star\star\star$ 02.2b (572) SAM *** CORE Selection - Portfolio construction/valuation *** 02.2c (572) SAM *** CORE Selection processes - General $\star\star\star$ 02.3 (572) Selection SAM $\star\star\star$ ADDITIONAL Selection processes - RI considerations *** 02.4 (572) SAM *** ADDITIONAL Selection -Engagement *** 03.1a (375) SAM *** ADDITIONAL Selection - (Proxy) voting N/A 03.1b (352) SAM *** ADDITIONAL Selection - Engagement effectiveness *** _ 03.2 (375)SAM *** ADDITIONAL N/A Selection - (Proxy) voting effectiveness 03.3 (352) SAM *** CORE Appointment - General $\star\star\star$ _ 04.1 (527) SAM *** CORE Appointment Appointment - Objectives & Controls *** _ 04.2 (527) SAM *** ADDITIONAL Appointment - Incentives & Controls *** 04.3 (527)SAM $\star\star\star$ CORE Monitoring - General *** 05.1 (572) SAM *** ADDITIONAL Monitoring - Measuring progress *** _ 05.2 (572) SAM *** ADDITIONAL Monitoring Monitoring - Engagements *** 06.1a (375)SAM *** ADDITIONAL Monitoring - (proxy) Voting N/A 06.1b (352) ☆☆☆ CORE **SAM 07** Percentages of (proxy) votes cast N/A _ (352) Outputs and SAM *** ADDITIONAL Examples of ESG factors *** Outcomes 09.1 (572) *** SG 19 CORE Communication Disclosure of RI considerations *** (572)

Your Indirect - Listed Equity module score has been compared to relevant peer groups in a series of distribution charts below.

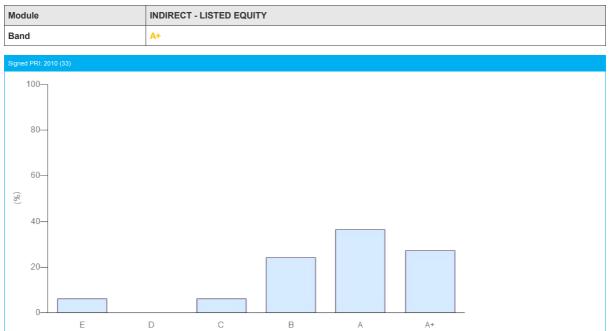


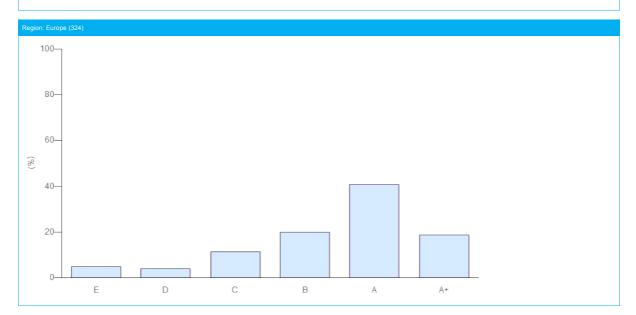
Your Indirect - Listed Equity module score has been compared to relevant peer groups in a series of distribution charts below.

Module		INDIRECT	- LISTED EQUI	TY		
Band		A+				
Category: Investr	nent Manager (215)					
100						
80—						
60—						
(%)						
40—						
20—						
0						
	E	D	С	В	A	A+



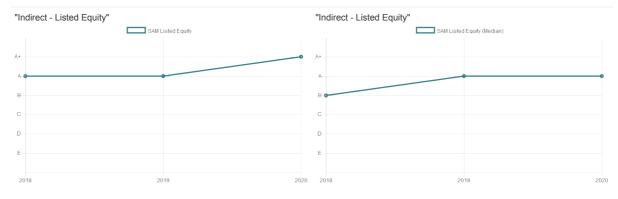
Your Indirect - Listed Equity module score has been compared to relevant peer groups in a series of distribution charts below.





Your Company Year-On-Year Performance

Average Year-On-Year Trends



Indirect - Fixed Income SSA

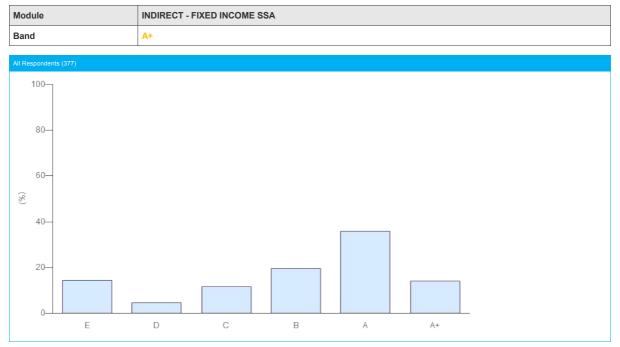
Indicator Scorecard

Module Indirect - Fixed Income SSA

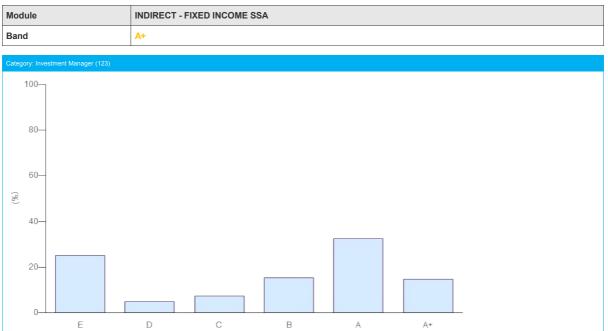
	36 ★ (out of a maximum 36 ★ from 12 indicators). Your score includes 4 additionally assessed indicators and the additional part of your score was calculated from SAM 02.2b, SAM 02.4, SAM 04.3, SAM 05.2.
Band	A+

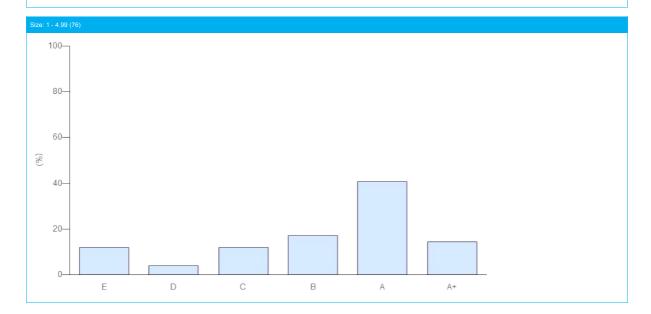
RECTION			INDICATOR	MEDIAN	YOUR	CHANGE AGAINST LAST	
SECTION	NUMBER	ТҮРЕ	ТОРІС	PEER SCORE (# PEERS)	SCORE	YEAR	
Overview	SG 12.3	CORE	Selection, appointment and review of investment consultants	★★★ (120)	N/A	_	
Overview	SG 12.5	CORE	Monitoring fiduciary managers	★★★ (101)	N/A	-	
	SAM 02.1	CORE	Selection - RI in documentation	★★★ (379)	***	-	
	SAM 02.2a	CORE	Selection - Strategy	★★★ (379)	***	-	
Selection	SAM 02.2b	ADDITIONAL	Selection - ESG people/oversight	★★★ (379)	***	-	
Selection	SAM 02.2c	CORE	Selection - Portfolio construction/valuation	★★☆ (379)	***	-	
	SAM 02.3	CORE	Selection processes - General	★★★ (379)	***	-	
	SAM 02.4	ADDITIONAL	Selection processes - RI considerations	★★★ (379)	***	-	
	SAM 04.1	CORE	Appointment - General	★★★ (344)	***	-	
Appointment	SAM 04.2	CORE	Appointment - Objectives & Controls	★★★ (344)	***	-	
	SAM 04.3	ADDITIONAL	Appointment - Incentives & Controls	★★★ (344)	***	_	
Monitoring	SAM 05.1	CORE	Monitoring - General	★★☆ (379)	***	-	
Monitoring	SAM 05.2	ADDITIONAL	Monitoring - Measuring progress	★☆☆ (379)	***	-	
Outputs and Outcomes	SAM 09.1	ADDITIONAL	Examples of ESG factors	☆☆☆ (379)	***	•	
Communication	SG 19	CORE	Disclosure of RI considerations	★☆☆ (379)	***	•	

Your Indirect - Fixed Income SSA module score has been compared to relevant peer groups in a series of distribution charts below.

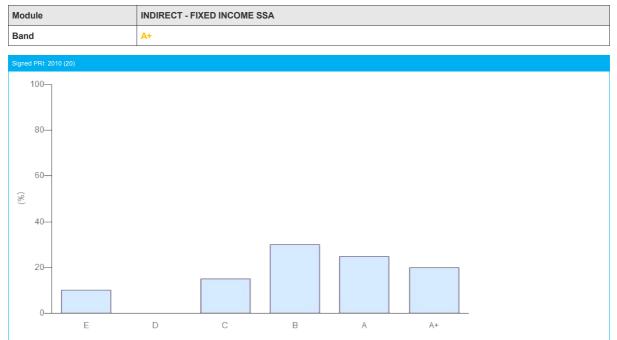


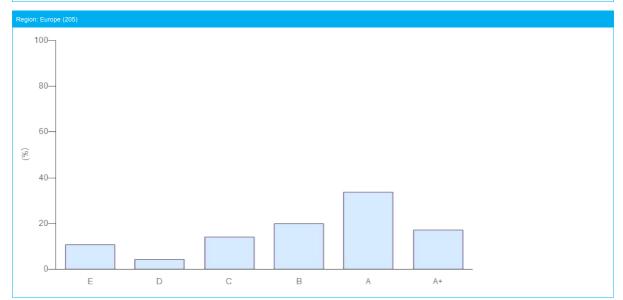
Your Indirect - Fixed Income SSA module score has been compared to relevant peer groups in a series of distribution charts below.





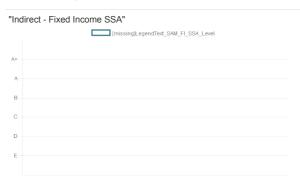
Your Indirect - Fixed Income SSA module score has been compared to relevant peer groups in a series of distribution charts below.

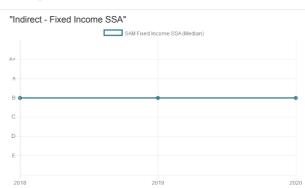




Your Company Year-On-Year Performance

Average Year-On-Year Trends





DIRECT - LISTED EQUITY - ACTIVE OWNERSHIP

MODULE OVERVIEW

The table below provides an overview of your Listed Equity Active Ownership Band. This is based on your score for engagement and (proxy) voting.

If applicable, you will see a separate score for engagements run internally, collaboratively and through service providers. Your engagement score is based on your main engagement approach, calculated using your reported information in indicator LEA 11. Your main approach is based on the combination of the quantity and comprehensiveness of engagements and your role/involvement. The Engagement score is not dependent on how you conduct your engagements and the top score can be achieved regardless of who conducts the engagements. For more information please see the assessment methodology and detailed methodology.

The scores for each applicable engagement approach are presented in more detail in the following pages.

Active Ownership Band	Α
Engagement Band	Α
Score based on:	Individual, Collaborative & Service provider
Individual Engagement Band	A+
Collaborative Engagement Band	A+
Service Provider Engagement Band	A
(Proxy) Voting Band	Α

DIRECT - LISTED EQUITY - INDIVIDUAL ENGAGEMENTS

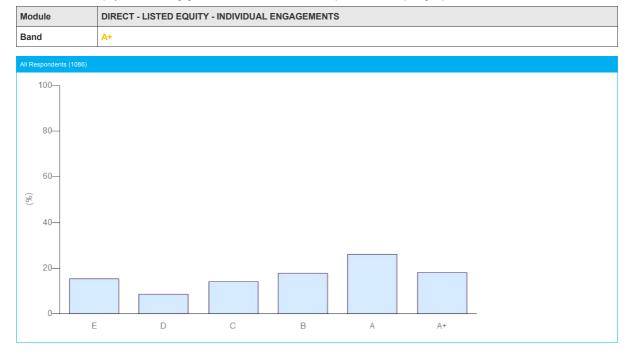
Indicator Scorecard

This section looks at how your organisation carries out engagements individually through internal staff. If your organisation did not respond to an applicable indicator, you will see a score of $\frac{1}{2}$

Section	LISTED EQUITY - INDIVIDUAL ENGAGEMENTS
Type of Engagement	INDIVIDUAL/INTERNAL STAFF ENGAGEMENTS
Total Score	29 ★ (out of a maximum 30 ★ from 10 indicators). Your score includes 3 additionally assessed indicators and the additional part of your score was calculated from LEA 06, LEA 10, LEA 07.
Band	A+

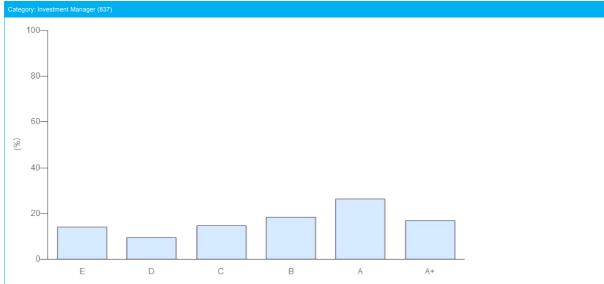
SECTION			INDICATOR	MEDIAN	YOUR	CHANGE AGAINST	
SECTION	NUMBER	TYPE	ТОРІС	PEER SCORE (# PEERS)	SCORE	LAST YEAR	
OVERVIEW	LEA 01	CORE	Description of approach to engagement	★★★ (1086)	***	_	
	LEA 03	CORE	Process for identifying and prioritising engagement activities	★★★ (1086)	***	_	
INTERNAL	LEA 04	CORE	Objectives for engagement activities	★★☆ (1086)	***	_	
PROCESSES	LEA 05	CORE	Monitor/review engagement outcomes	★★★ (1086)	***	_	
	LEA 06	ADDITIONAL	Escalation strategy	★★★ (1086)	***	_	
GENERAL PROCESSES	LEA 07	ADDITIONAL	Share insights from engagements with internal/external managers	★★☆ (1086)	***	_	
	LEA 09a	CORE	Number of companies engaged with, intensity of	★★☆ (1086)	***	_	
OUTPUTS AND OUTCOMES	LEA 09b	ADDITIONAL	engagement and effort	☆☆☆ (1086)	***	O	
	LEA 10	ADDITIONAL	Engagement methods	★★☆ (1086)	***	0	
COMMUNICATION	SG 19a	CORE	Disclosure of approach to public	☆☆☆ (1086)	***	—	
	SG 19b	CORE	Disclosure of approach to clients/beneficiarie	★★☆ (1086)	***	—	

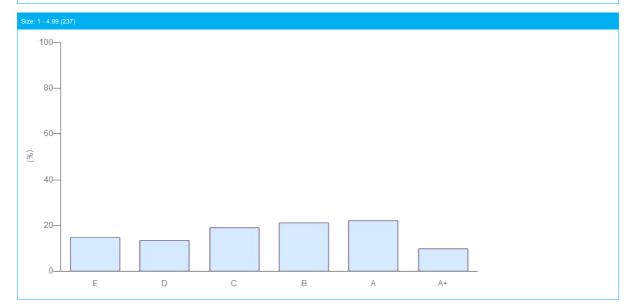
Your Direct - Listed Equity - Individual Engagements module score has been compared to relevant peer groups in a series of distribution charts below.



Your Direct - Listed Equity - Individual Engagements module score has been compared to relevant peer groups in a series of distribution charts below.

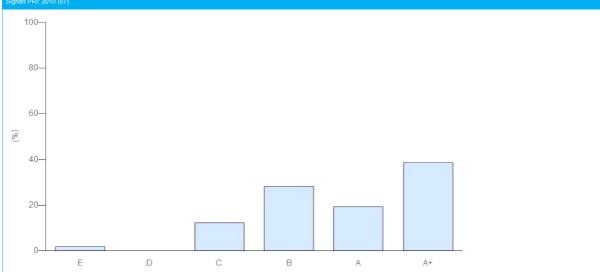


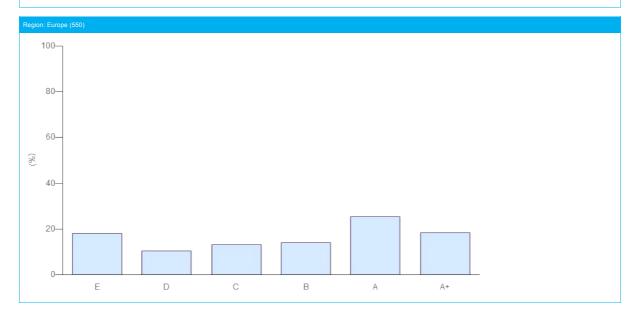




Your Direct - Listed Equity - Individual Engagements module score has been compared to relevant peer groups in a series of distribution charts below.







Direct - LISTED EQUITY - COLLABORATIVE ENGAGEMENTS

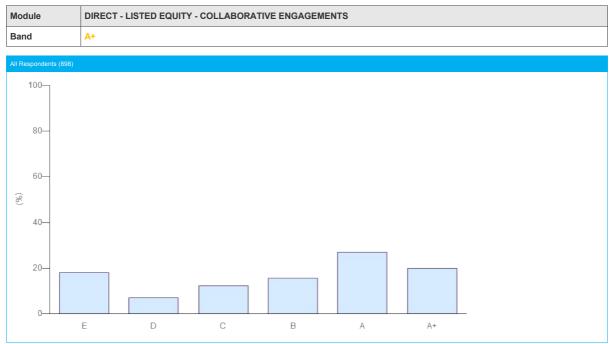
Indicator Scorecard

This section looks at how your organisation carries out engagements via collaborations. If your organisation did not respond to an applicable indicator, you will see a score of $\frac{1}{2}$

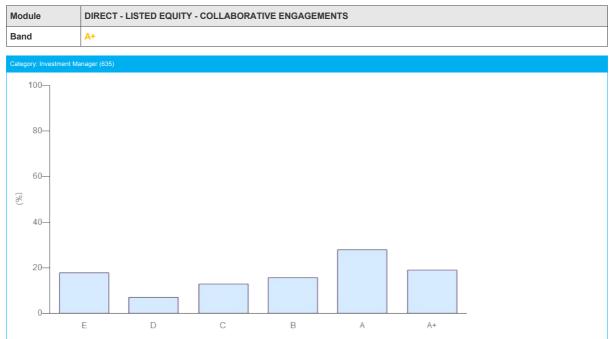
Section	LISTED EQUITY - COLLABORATIVE ENGAGEMENTS
Type of Engagement	COLLABORATIVE ENGAGEMENTS
Total Score	29 ★ (out of a maximum 30 ★ from 10 indicators). Your score includes 3 additionally assessed indicators and the additional part of your score was calculated from LEA 06, LEA 10, LEA 07.
Band	A+

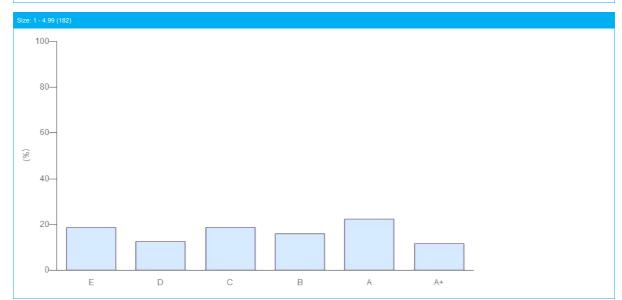
SECTION	INDICATOR			MEDIAN	YOUR	CHANGE AGAINST
SECTION	NUMBER	ТҮРЕ	ТОРІС	PEER SCORE (# PEERS)	SCORE	LAST YEAR
OVERVIEW	LEA 01	CORE	Description of approach to engagement	★★★ (899)	***	_
	LEA 03	CORE	Process for identifying and prioritising engagement activities	★★★ (899)	***	_
COLLABORATIVE	LEA 04	CORE	Objectives for engagement activities	★★☆ (899)	***	0
PROCESSES	LEA 05	CORE	Monitor/review engagement outcomes	★★☆ (899)	***	_
	LEA 06	CORE	Escalation strategy	★★★ (899)	***	_
GENERAL PROCESSES	LEA 07	ADDITIONAL	Share insights from engagements with internal/external managers	★★☆ (899)	***	_
	LEA 09a	CORE	Number of companies engaged with, intensity of engagement and effort	★★★ (899)	***	_
OUTPUTS AND OUTCOMES	LEA 09b	ADDITIONAL		★★★ (899)	***	O
	LEA 10	ADDITIONAL	Engagement methods	★★☆ (899)	***	0
COMMUNICATION	SG 19a	CORE	Disclosure of approach to public	☆☆☆ (899)	***	—
COMMONICATION	SG 19b	CORE	Disclosure of approach to clients/beneficiaries	★★☆ (899)	***	_

Your Direct - Listed Equity - Collaborative Engagements module score has been compared to relevant peer groups in a series of distribution charts below.

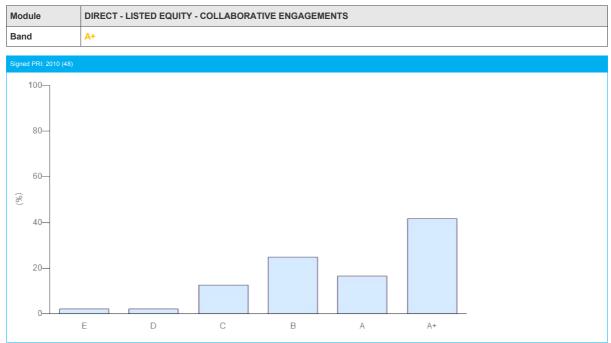


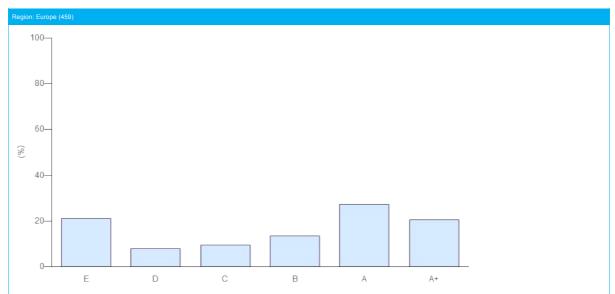
Your Direct - Listed Equity - Collaborative Engagements module score has been compared to relevant peer groups in a series of distribution charts below.





Your Direct - Listed Equity - Collaborative Engagements module score has been compared to relevant peer groups in a series of distribution charts below.





Direct - LISTED EQUITY - SERVICE PROVIDER ENGAGEMENTS

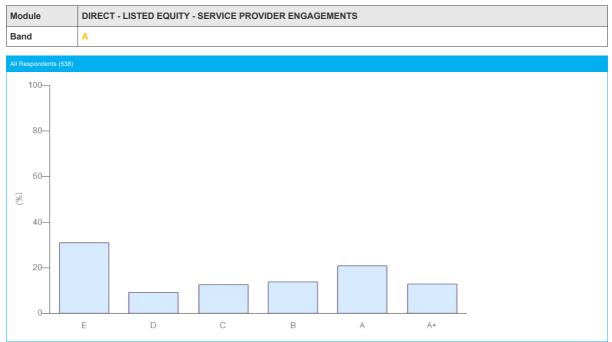
Indicator Scorecard

This section looks at engagement activities undertaken on your behalf by service providers. If your organisation did not respond to an applicable indicator, you will see a score of $\frac{1}{2}$

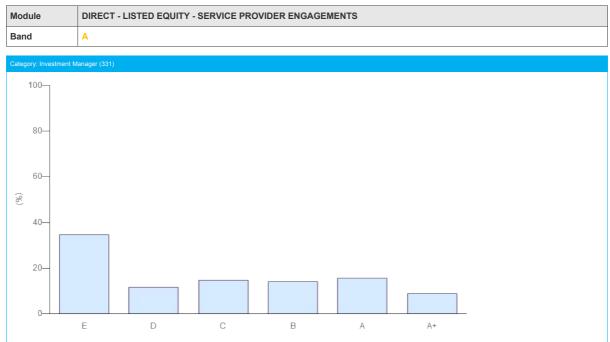
Section	LISTED EQUITY - SERVICE PROVIDER ENGAGEMENTS
Type of Engagement	SERVICE PROVIDER ENGAGEMENTS
Total Score	30 ★ (out of a maximum 33 ★ from 11 indicators). Your score includes 3 additionally assessed indicators and the additional part of your score was calculated from LEA 06, LEA 10.
Band	Α

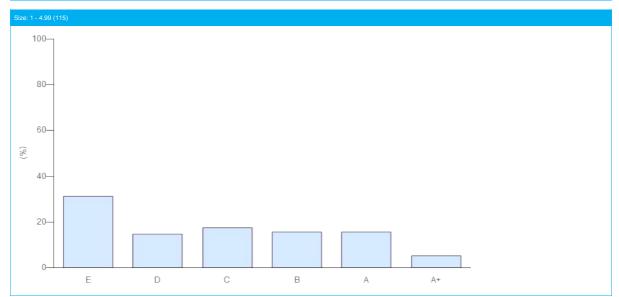
SECTION	INDICATOR			MEDIAN	YOUR	CHANGE AGAINST
SECTION	NUMBER	TYPE	ТОРІС	PEER SCORE (# PEERS)	SCORE	LAST YEAR
OVERVIEW	LEA 01	CORE	Description of approach to engagement	★★☆ (539)	***	—
	LEA 02	CORE	Role in engagement process	☆☆☆ (539)	***	_
	LEA 03	CORE	Process for identifying and prioritising engagement activities	☆☆☆ (539)	***	—
SERVICE PROVIDER PROCESSES	LEA 04	CORE	Objectives for engagement activities	☆☆☆ (539)	***	_
	LEA 05	CORE	Monitor / discuss service provider information	★☆☆ (539)	***	_
	LEA 06	ADDITIONAL	Escalation strategy	★★★ (539)	***	—
GENERAL PROCESSES	LEA 07	ADDITIONAL	Share insights from engagements with internal/external managers	★☆☆ (539)	***	_
	LEA 09a	CORE	Number of companies engaged with, intensity of engagement and effort	★☆☆ (539)	***	_
OUTPUTS AND OUTCOMES	LEA 09b	ADDITIONAL		☆☆☆ (539)	***	_
	LEA 10	ADDITIONAL	Engagement methods	★☆☆ (539)	***	_
COMMUNICATION	SG 19a	CORE	Disclosure of approach to public	☆☆☆ (539)	***	—
CONNONICATION	SG 19b	CORE	Disclosure of approach to clients/beneficiaries	★★☆ (539)	***	_

Your Direct - Listed Equity - Service Provider Engagements module score has been compared to relevant peer groups in a series of distribution charts below.

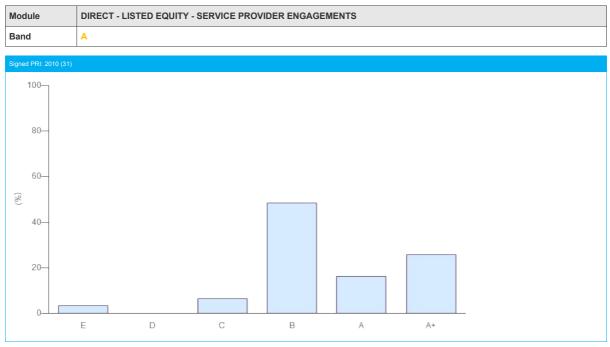


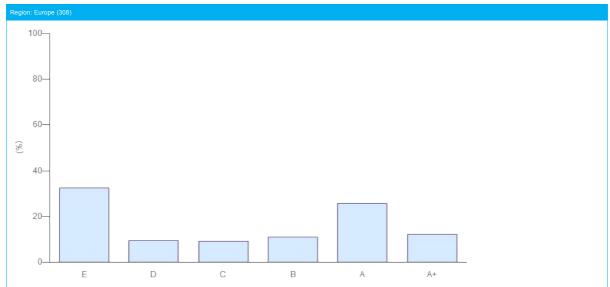
Your Direct - Listed Equity - Service Provider Engagements module score has been compared to relevant peer groups in a series of distribution charts below.





Your Direct - Listed Equity - Service Provider Engagements module score has been compared to relevant peer groups in a series of distribution charts below.





Direct - LISTED EQUITY - (PROXY) VOTING

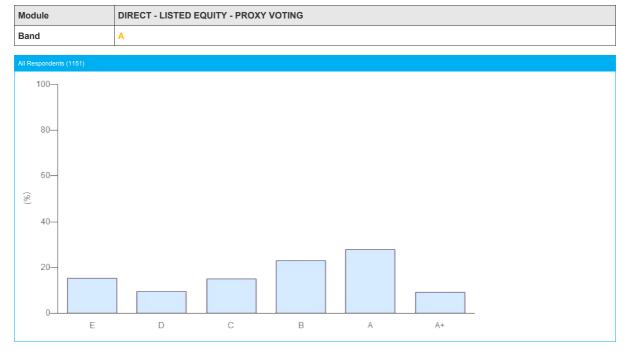
Indicator Scorecard

This section looks at how your organisation conducts (proxy) voting and shareholder resolutions decided upon by you or on your behalf by service providers in relation to your listed equity holdings. If your organisation did not respond to an applicable indicator, you will see a score of

Sectio	(PROXY) VOTING & SHAREHOLDER RESOLUTIONS
Total Score	17 ★ (out of a maximum 21 ★ from 7 indicators). Your score includes 2 additionally assessed indicators and the additional part of your score was calculated from LEA 18, LEA 13.
Band	Α

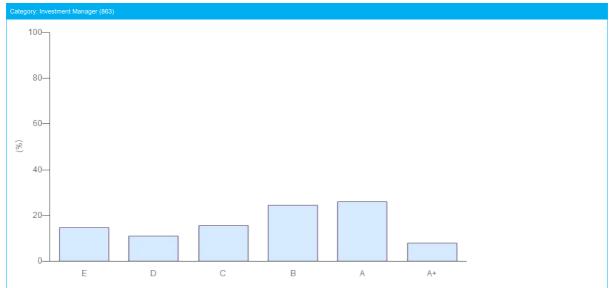
SECTION	INDICATOR				YOUR	CHANGE AGAINST
SECTION	NUMBER	TYPE	ТОРІС	PEER SCORE (# PEERS)	SCORE	LAST YEAR
	LEA 01	CORE	Voting policy	★★★ (1148)	***	_
PROCESS	LEA 13	ADDITIONAL	Reviewing service provider voting recommendations	★☆☆ (121)	***	_
PROCESS	LEA 14	ADDITIONAL	Securities lending programme	☆☆☆ (523)	N/A	_
	LEA 16	CORE	Informing companies of the rationale of abstaining/voting against management	★☆☆ (1043)	***	_
OUTPUTS & OUTCOMES	LEA 17	CORE	Percentage of (proxy) votes cast	★★★ (1148)	***	_
	LEA 18	ADDITIONAL	Voting instructions issued	★★★ (1148)	***	_
	LEA 19	ADDITIONAL	Escalation strategy	☆☆☆ (1148)	***	_
COMMUNICATION	SG 19a	CORE	Disclosure of approach to public	☆☆☆ (1148)	***	_
	SG 19b	CORE	Disclosure of approach to clients/beneficiaries	★★☆ (1148)	***	_

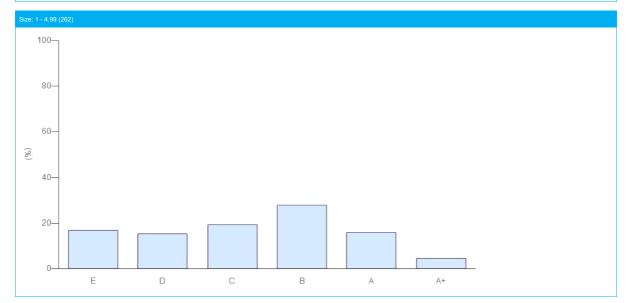
Your Direct - Listed Equity - Proxy voting module score has been compared to relevant peer groups in a series of distribution charts below.



Your Direct - Listed Equity - Proxy voting module score has been compared to relevant peer groups in a series of distribution charts below.

Module	DIRECT - LISTED EQUITY - PROXY VOTING
Band	Α





Your Direct - Listed Equity - Proxy voting module score has been compared to relevant peer groups in a series of distribution charts below.

Module	DIRECT - LISTED EQUITY - PROXY VOTING
Band	Α

